* *

CHECK SHEET

Pages of this tariff, as indicated below, are effective as of the date shown at the bottom of the respective pages. Original and revised pages, as named below, comprise all changes from the original tariff and are currently in effect as of the date on the bottom of this page.

PAGE	REVISION		PAGE	REVISION	PAGE	REVISION	
Title	Original		25	1 st Revised	51	Original	
1	3 rd Revised	*	26	Original	52	Original	
2	Original		27	Original	53	Original	
3	Original		28	Original	54	Original	
4	Original		29	1 st Revised	55	Original	
5	Original		30	Original	56	Original	
6	Original		31	Original	57	Original	
7	Original		32	Original	58	Original	
8	Original		33	Original	59	Original	
9	Original		34	Original	60	1 st Revised	*
10	Original		35	1 st Revised	61	1 st Revised	*
11	Original		36	Original	62	1 st Revised	*
12	Original		37	Original	63	1 st Revised	*
13	Original		38	Original	64	Original	
14	1 st Revised		39	Original	65	Original	
15	Original		40	Original	66	Original	
16	Original		41	Original	67	Original	
17	Original		42	Original	68	1 st Revised	
18	1 st Revised		43	Original	69	1 st Revised	
19	Original		44	Original	70	Original	
20	Original		45	Original	71	Original	
21	Original		46	Original	72	Original	
22	Original		47	Original	73	Original	
23	Original		48	Original	74	Original	
24	Original		49	Original	75	Original	
			50	Original			

* - indicates those pages included with this filing

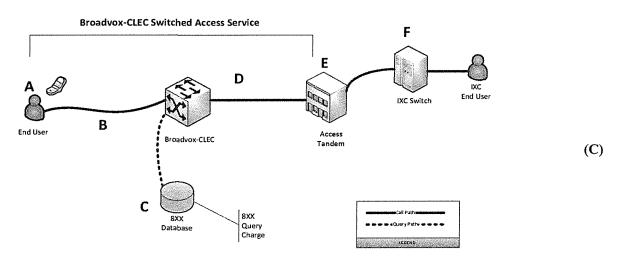
(C)

(C)

SECTION 3 - SWITCHED ACCESS SERVICE, (CONT'D)

3.9 Call Flow Diagrams

Originating and Terminating Access – Indirect Connection; Broadvox - CLEC End User



Originating Call Flow

- A. Broadvox CLEC's End User places a long distance call
- B. Call is routed to Broadvox CLEC switch
- C. If 8XX call, Broadvox CLEC switch looks up IXC that should receive the call
- D. Call is routed to Access Tandem over shared transport
- E. Tandem Provider routes call to IXC

Originating Charges

 Broadvox-CLEC charges IXC: Switched Access Service-Indirect Connection, which is comprised of Local Switching, Common Trunk Port, Tandem Switched Transport-Termination, Tandem Switched 	(C)
Transport–Facility, and 8XX query charges, as applicable - Additional charges may apply per Tandem Provider tariff for functions performed by Tandem Provider	(C)
 <u>Terminating Call Flow</u> F. IXC delivers terminating long distance call to Access Tandem for routing to Broadvox - CLEC's End User E. Access Tandem routes call over shared transport (D) to Broadvox - CLEC switch B. Call is routed to Broadvox - CLEC's End User(A) 	(C) (C)
 <u>Terminating Charges</u> Broadvox-CLEC charges IXC: Switched Access Service–Indirect Connection, which is comprised of Local Switching, Common Trunk Port, Tandem Switched Transport–Termination, and Tandem Switched Transport–Facility Additional charges may apply per Tandem Provider tariff for functions performed by Tandem Provider 	(C) (C)

Issued:	March 15, 2017	Issued by:	Effective:	March 15, 2017
		Mary Buley		
		Senior Regulatory Manager		

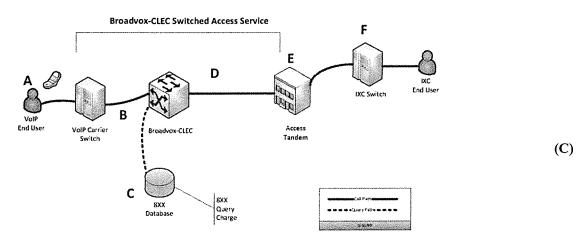
(C)

(C)

SECTION 3 - SWITCHED ACCESS SERVICE, (CONT'D)

3.9 Call Flow Diagrams (Continued)

Originating and Terminating Access - Indirect Connection; VoIP Carrier End User



Originating Call Flow

- A. VoIP End User places a long distance call that is routed to VoIP carrier switch
- B. VoIP carrier routes call to Broadvox CLEC switch.
- C. If 8XX call, Broadvox CLEC switch looks up IXC that should receive the call
- D. Call is routed to Access Tandem over Shared Transport
- E. Tandem Provider routes call to IXC

Originating Charges

- Broadvox CLEC charges IXC: Switched Access Service-Indirect Connection, which is comprised of Local Switching, Common Trunk Port, Common Transport Multiplexing, Tandem Switched Transport-Termination, Tandem Switched Transport-Facility, and 8XX query charges, as applicable
- Additional charges may apply per Tandem Provider tariff for functions performed by Tandem Provider (C)

Terminating Call Flow

F. IXC delivers terminating long distance call to Access Tandem for routing to Broadvox - CLEC's	(C)
telephone number	
E. Access Tandem routes call over shared transport (D) to Broadvox - CLEC switch	(C)

B. Broadvox - CLEC routes the call to the VoIP carrier

Terminating Charges

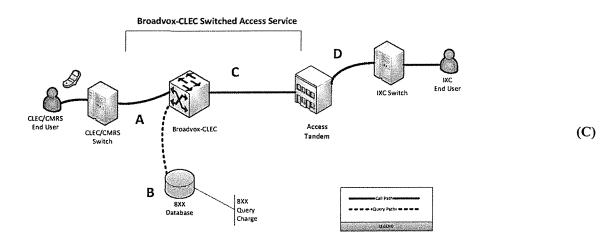
- Broadvox CLEC charges IXC (1) Switched Access Service–Indirect Connection, which is comprised of Local Switching, Common Trunk Port, Common Transport Multiplexing, Tandem Switched Transport–Termination, and Tandem Switched Transport–Facility
- Additional charges may apply per Tandem Provider tariff for functions performed by Tandem Provider (C)

Issued:	March 15, 2017	Issued by:	Effective:	March 15, 2017
		Mary Buley		
		Senior Regulatory Manager		

SECTION 3 - SWITCHED ACCESS SERVICE, (CONT'D)

3.9 Call Flow Diagrams (Continued)

Originating and Terminating Access - Indirect Connection; CLEC/CMRS Carrier End User



Originating Call Flow

- A. CLEC/CMRS End User places a long distance call that is routed to Broadvox CLEC switch
- B. If 8XX call, Broadvox CLEC switch looks up IXC that should receive the call
- C. Call is routed to Access Tandem over shared transport
- D. Tandem Provider routes call to IXC

Originating Charges

- Broadvox CLEC charges IXC: Switched Access Service–Indirect Connection, which is comprised of: Common Trunk Port, Common Transport Multiplexing, Tandem Switching, Tandem Switched Transport–Termination, Tandem Switched Transport–Facility, and 8XX query charges, as applicable
- Additional charges may apply per Tandem Provider tariff for functions performed by Tandem Provider (C)

Terminating Call Flow

- D. IXC delivers terminating long distance call to Access Tandem for routing to Broadvox CLECs
 (C) telephone number
 C. Access Tandem routes call over shared transport to Broadvox CLEC switch
 (C)
- A. Broadvox CLEC routes the call to the CLEC/CMRS carrier

Terminating Charges

- Broadvox CLEC charges IXC: Switched Access Service-Indirect Connection, which is comprised of: Common Trunk Port, Common Transport Multiplexing, Tandem Switching, Tandem Switched Transport-Termination, and Tandem Switched Transport-Facility
- Additional charges may apply per Tandem Provider tariffs for functions performed by Tandem Provider (C)

Issued by:

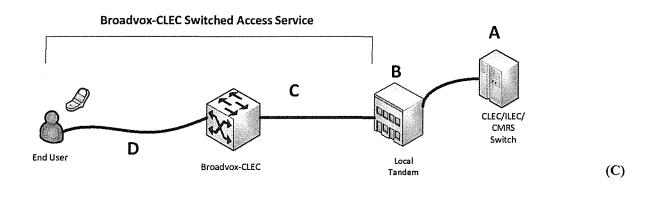
(C)

(C)

SECTION 3 - SWITCHED ACCESS SERVICE, (CONT'D)

3.9 Call Flow Diagrams (Continued)

<u>Terminating Access for Non-Local Jurisdiction over Local Tandem – Indirect Connection;</u> <u>CLEC/ILEC/CMRS Carrier End User</u>





(C)

(C)

Terminating Call Flow

A. CLEC/ILEC/CMRS end u	ser dials an Broadvox	- CLEC Telephone Number

- B. CLEC/ILEC/CMRS routes the call to the Local Tandem
- C. Local Tandem Provider switches the call to the Broadvox CLEC's local trunk group
- D. Call is routed across Shared Transport to the Broadvox CLEC switch
- E. Broadvox CLEC routes the call to the end user

Terminating Charges

- Broadvox CLEC charges CLEC/ILEC/CMRS: Local Switching, Common Trunk Port, Common Transport Multiplexing, Tandem Switched Transport–Termination, and Tandem Switched Transport–Facility
- Additional charges may apply per Local Tandem Provider tariff for functions performed by Local (C) Tandem Provider (C)