



Welcome Home!

We'll power your life ... and all your special moments.

Powering your life starts here.

Thank you for starting your service with us, and welcome to our neighborhood. We look forward to powering all the special moments you'll enjoy in your new home.

Now that you've got a new address, you also have new energy choices. The information in this booklet provides a snapshot of some of our offerings. Choose how you want to pay your bills. Get tips and tools that'll help you save. Take decisive actions when there's an outage, and live safely and responsibly around electricity. The choices are yours ... but we're here to help.

Read on. Get to know us better, make a few quick decisions, then just relax and settle in. We'll bring the energy.

Make an easy energy choice right now

Grab your bill and enroll in My Account, our online portal. Visit: xcelenergy.com/MyAccount.

Download our free mobile app to easily manage your account and report outages (My Account registration is required). Visit: xcelenergy.com/Mobile_App.



Table of contents In this guide, you'll find:

Billing and payment snapshot: Know what you'll owe and pay your way

What'll you owe? How it's determined Pay your bill, your way..... Start here: My Account and eBill

Energy solutions snapshot: Power your life with efficiency

Get intimate with your energy use Take action today

Outage snapshot: Lights out? Don't stay in the dark

How to prepare
What to do

Safety snapshot:				
Precaut	ionary	ins	and	outs

4	Staying safe outside	14
7	Staying safe inside	15

Data privacy:

What we collect and how we use it 17

Additional info for reference

10	South Dakota Public Utilities Commission
11	Rules and Regulations18

Contacts:

How to reach us2	0
------------------	---

..... 12

..... 13

Billing and payment snapshot: Know what you'll owe and pay your way

Want to know what you'll owe? Here's how it's determined.

Measuring your energy use.

We read your meter once a month and determine the amount of energy you've used by subtracting the previous reading from the current one.

If our meter readers are not able to get to your meter:

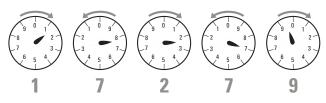
• You can choose to read it vourself.

We'll provide forms you can use to record the readings and mail them to us (call to request a supply). We'll still need to directly read your meter once a year.

• You can provide us with an entrance key.

We'll only use it if you don't happen to be to home when we need to read your meter. Call to learn about the measures we take to ensure your key is safe, and make arrangements.

It's easy to read your meter.



Whether or not you choose to record your meter readings, it's still helpful to know how to do it. If your meter is not a digital display, simply read from left to right on the dials, and record the number that each dial pointer has just passed. If the pointer is between two numbers, record the smaller one. On the dials above, the reading is 17279. An electric meter registers your energy use in kilowatt-hours (kWh).


How much do we charge? When will you get a bill?

Because we're an investor-owned energy company, we're regulated by the South Dakota Public Utilities Commission and they must approve the prices we charge our customers. That said, we strive to be cost-conscious and do everything we can to provide clean, reliable energy at an affordable price. Please take a few minutes to read through our rate brochure that explains the various rates we charge (provided in a separate document) and let us know if you have questions.

Approximately every 30 days, we'll send you a bill for the electricity and/or natural gas your household used during that billing period, which you can expect to receive about the same time each month (either on paper, or, if you've elected paperless billing, electronically). If the billing period is longer or shorter than normal, we calculate your bill on a daily basis. If you call about your service, we'll ask for your account number—it's found on your bill. Please have it handy.

For details about reading your bill, visit xcelenergy.com





What happens if you don't pay your bill on time?

We've tried to make it easy for you to keep track of when your bill is due. In fact, we even print the due date in red, and offer reminder email alerts for electronic billing. If you forget, or aren't able to pay the amount due by your next billing date, here's what to expect.

- 1. Your next bill could contain a Late Payment Charge and an Important Notice. The Important Notice would advise you that your account is past due and failure to remit your payment in full may lead to disconnection of your energy.
- 2. If you've received an Important Notice and either don't make a payment or arrangements for payment by the due date, we'll send a Final Notice.
- 3. This Final Notice is the last notification we'll send before disconnecting service, due to non-payment.
- 4. If it becomes necessary to disconnect your service because of non-payment, you'll have to pay a reconnection charge to get your service started again.

Protect yourself against scams.

Unfortunately, Xcel Energy customers have been victimized by scams targeting people across the states we serve. Scammers claiming to be from Xcel Energy are contacting our customers by phone, email and in person, attempting to trick them into paying money or face consequences, such as their power being turned off.

If you have any doubt about the authenticity of someone claiming to be with Xcel Energy and asking for payment, we recommend that you hang up and call Xcel Energy Customer Service at 800.895.4999.

Need some help with your payment?

Xcel Energy has a variety of payment assistance programs available for qualifying customers, and can also help guide you to other possible sources of assistance. Visit xcelenergy.com/PaymentAssistance or call us to learn more.

Pay your bill, your way

We know, nobody likes to pay their bills. But we try to make it as easy as possible, so you can get it done and check it off your list. Choose to pay your way-we have highlighted many convenient options including online, over the phone, in person, or by mail. For a full list of options, please visit **xcelenergy.com/Payment**.

Online.

Pay your bill from the comfort of your couch, or on-the-go. You can access a variety of online payment tools through our My Account portal. Signing up takes just a few minutes (you'll need your account number to access it). After you sign up, choose:

- **eBill**—Go paperless with this popular, flexible option. Pick your payment date and make either a one-time payment or set up recurring payments.
- AutoPay—If you like the convenience of automatic payments, but aren't ready to go paperless, consider our Auto Pay. Once you enroll, your billed amount will be automatically deducted from your chosen checking or savings account, right on the due date. You'll still get a paper bill, but won't have to remember to pay it each month. (Note: you can also enroll using an enrollment form, which you can find online or request through our call center.)

• Credit/Debit Card—Pay with your credit or debit card, for a small fee.

On your mobile.

Our mobile app makes it easy to manage your account and pay your bills through your mobile device. Download it for free today or get more information at **xcelenergy.com/Mobile App**. To sign in, use your My Account username and password. Don't have a My Account username or password, yet? Register through the mobile app or visit xcelenergy.com/MyAccount.

Over the phone.

Got a few minutes, but don't want to pay online? Give us a call and follow the prompts. You can make a payment for free, directly from your checking or savings account account; or charge it to your credit or debit card (a small fee applies). Call 800.895.4999.

In person.

Pay your bill while stocking up on groceries or running other errands (a small transaction fee applies) at a pay station. With thousands of locations to choose from, you're bound to find one near you (use our locator to search online).

By mail.

Of course, you can always choose to mail your payment, by enclosing your check or money order along with the remittance portion of your bill in the return envelope.

Quick clicks:

- Compare payment options, or make one: xcelenergy.com/Payment
- Find a Pay Station: **xcelenergy.com/PayStations**

Keep an eye on your bill and your budget.

Sign up for email or text notices. These handy reminders will help you avoid those "I forgot about the bill" moments and tell you when your payment is applied. Log in to **My Account** and select the "My Profile & Notifications" tab to sign up.

Where to start? Try My Account and eBill.

They're easy to use. Get started in two steps. 1. Log in or enroll at xcelenergy.com/MyAccount. **2.** Go to "**My Programs**" to find **eBill** and follow the prompts.




Make your payments more predictable.

Tired of the ups and downs when it comes to your payment amount? Keep it the same, no matter the month or season. Sign up for our Averaged Monthly Payment plan. Here's how it works.

- We'll take into account your energy costs, historic usage and seasonal changes in energy use to give you a more predictable bill each month.
- During the 12th billing month, we'll settle the difference between what you've paid and the energy you've used. (This could result in either a credit or a charge.)
- Once you've accumulated a year's worth of actual data, we'll average that to set future monthly payments.

Visit xcelenergy.com/AveragedMonthlyPayment to learn more and sign up. Questions? Give us a call and we'll be happy to explain it further.



Energy solutions snapshot: Power your life with efficiency

You already know that we've got that energy thing covered. But that's just the beginning. We have a wide variety of solutions and tools to help you save energy and keep costs in check.

Start saving money today.

- Check out Saver's Switch[®]. It's a free program that helps manage short-term spikes in demand for electricity on extremely hot, summer days by cycling your AC on and off. Sign up and you'll save 15% on your summer electric energy charges.
- Light up your home for less. We've partnered with retailers to offer discounts on energy-efficient LEDs. Visit us online to find models and store locations near you.

Be sure to visit our website for a full listing of programs and services you might find helpful as you settle into your new home ... and your new energy life.

Get intimate with your energy use.

If you're not sure what you need to do first, why not get to know your new home, and its appetite for energy? Try **MyEnergy**, a free online tool where you can:

- See how heating, cooling, lighting and major appliances compare to each other.
- Learn about free steps to take, smart purchases you can make and great household investments for long-term savings.



Take action today.

Save money and energy	Find it here
Sign up for Saver's Switch.	xcelenergy.com/SaversSwitcl
Find bulb deals.	xcelenergy.com/LightingDeals
Review your energy use with our "MyEnergy" tool.	xcelenergy.com/MyAccount log in or enroll, then click the "MyEnergy" button found under "Energy Summary"





Outage snapshot: Lights out? Don't stay in the dark

Our number one goal is to provide clean, efficient and reliable energy. But sometimes Mother Nature, or other factors, can cause a disruption in your electric service. Rest assured, we'll do everything in our power to get yours restored quickly and safely.

Preparing for an outage.

Get ahead of an outage now by doing the following:

- Visit xcelenergy.com/MyAccount and sign up for outage text or email notifications to alert you of any disruptions to your electric service.
- Follow us on Facebook and/or Twitter so you quickly get up-to-date information if an outage occurs.
- Visit the outage "Storm Center" at xcelenergy.com/ **Storm Center** for access to helpful resources.
- **Use our mobile app** to easily report outages, view and search outage information, and sign up for outage notifications. Need to download the app? Visit **xcelenergy.com/Mobile App**.

The restoration process.

When an outage happens, we do everything we can to restore power quickly and safely. Here are some things you can do during the restoration process.

- Visit xcelenergy.com/Outages and:
 - » Report it online to ensure we have the most accurate information for the fastest, safest and most effective response.
- » Visit our electric outage map for updates.
- Keep your home comfortable and safe.
 - » Don't open fridges or freezers more often than necessary and wrap them in heavy blankets to delay thawing.
 - » Turn off or unplug major appliances to help avoid a sudden power surge when service is restored.

What to do if your power goes out

Always report your outage. The sooner we know about it, the sooner we can start working on restoration:

- Visit xcelenergy.com/Outages or download our mobile app to use our easy reporting tool.
- Call our (automated response) electric outage line at 800.895.1999

Stay in-the-know. We'll keep you posted on our progress through these online tools.

- Check the outage maps found on xcelenergy.com/Outages. See where outages are happening and get estimated restoration times.
- Connect with us on social media to see the latest outage information from our local team.



Safety snapshot: Precautionary ins and outs

Xcel Energy is committed to informing our customers about how to act safely and responsibly around electricity and natural gas. Please take a few minutes to review the important information below, and visit **xcelenergy.com/Safety** for more detailed safety information.

Staying safe outside.

Working and living safely near power lines and natural gas lines.

ALWAYS assume a power line is energized, even one that is lying on the ground. Be very careful when working near electric wires, never allowing yourself, your tools or other objects to come within 10 feet of them. Don't touch power lines, or try to remove dead branches or fallen tree limbs from them.

Signs of a natural gas leak can include:

• A "rotten egg" or sulfur-like odor

• Hissing, whistling or roaring sounds outside near the pipeline or inside near an appliance

- Dirt spraying in the air or continuous bubbling in a pond or a creek
- Unexplained dead or dying vegetation

If you smell, see or hear a suspected natural gas leak, report it quickly once safely away from the area.

Dig safely. Call 811 first.

Contact with buried electric and natural gas lines by a tool or mechanized equipment can damage the line—a dangerous situation. You must call **811 at least two business days** (three days in WI, MI and CO) before you begin to dig, no matter how small the project.

• Marking underground utility lines.

After you call **811**, utilities (electric, gas, cable, etc.) will mark the lines they own free of charge, so you know where you can dig safely. Wait until all utilities mark their lines before you begin. Different colored flags, paint or stakes identify the type of buried facility. Damages caused by customers who don't call before digging are costly, and must be paid for by that customer.

• Maintaining customer-owned natural gas lines.

Xcel Energy owns and maintains the natural gas piping from the street to our customers' gas meters, but as the property owner you are responsible for maintaining any natural gas lines from the meter outlet to gas appliances and equipment. In some cases, the meter may be located at your property line or a distance away from your home or business.

The customer-owned piping may be above or below ground, and buried gas lines may run from the meter to a detached garage, workshop, pool heater, outdoor gas grill, or other locations. Buried gas pipes can leak and metal pipes may corrode with age, causing a potentially dangerous situation. For the sake of safety, please have your buried gas pipes inspected periodically and repair them as needed.

When excavating near buried gas piping, the piping should be located in advance and the excavation done by hand. You should always call **811** to locate underground lines owned by your utility providers; however, the natural gas piping you own will not be located as part of this process. Licensed plumbing or heating contractors can provide assistance with locating, inspection, repairs and maintenance, if necessary.

• Permanently marked pipelines.

We place permanent pipeline markers along gas transmission pipeline corridors and rights-of-way. Remember: even if a marker is present, you're still required by law to call **811** before you dig. While markers point to a pipeline's nearby presence, they **DO NOT follow a pipeline's exact path or provide its buried depth.**

Please familiarize yourself with any pipeline marker(s) in your area and their associated emergency numbers (including those that don't belong to Xcel Energy).

e, • Meter Safety

Keep your meters and other equipment accessible, as our crews may need access to it during an outage. Be sure to keep your natural gas meter and appliance vents clear of ice and snow to avoid a dangerous buildup of pressure in your gas lines or natural gas exposure inside your home. Gently remove any accumulated snow or ice by hand. Gas meters are not grounded, so please don't attempt to use them for grounding electricity.

Staying safe inside.

Smell something unusual or bad? It could be natural gas.

If you smell a strange odor (many say it's like rotten eggs or sulfur), it could mean a natural gas leak. If you detect a sudden odor and don't know where it's coming from, quickly leave your home. Chances are, a pilot light is out or a burner on the stove is not turned off completely. But it could be more serious.

Be careful! Any spark can ignite leaking natural gas or create an explosion, so:

- Extinguish cigarettes, pipes, candles or anything with a flame.
- Don't turn light switches or electric appliances on or off, or use a garage door opener.
- Don't use your phone until you're safely away from your home.

When you're outside the house (and if the odor is also outside, far away), call 800.895.2999, or 911 in an emergency.

Don't smell anything at all? Beware of carbon monoxide.

Unlike natural gas, carbon monoxide (CO) is a poisonous gas with no odor or color. It is the product of incomplete combustion of fuels (including improper ventilation). Carbon monoxide's ill effects are

often mistaken for fatigue or flu-like symptoms, such as headaches. nausea, ringing in the ears, dizziness or drowsiness. If you, your family or pets experience any of these symptoms and suspect a carbon monoxide problem, call **911 immediately**. Let the experts check for its presence. Proper and at least annual maintenance of fuel-burning appliances helps prevent CO poisoning. As a secondary defense, install CO detectors on levels with sleeping areas.

Important numbers:

Feel in danger? Call **911**.

Downed electric power line? Stay away and call 800.895.1999 to report it immediately.

Need to dig? Call 811 before you dig.

Smell something unusual? Get out. Once you are outside and safely away, call us at 800.895.2999 or call 911.

Data privacy: What we collect and how we use it

Your privacy is important to us.

We know the privacy of your personal information is important to you, and and it is an important part of how we do business. That's why we maintain privacy policies and take actions to safeguard vour personal information.

The information we collect to set up and maintain your account.

We collect information such as contact information, usernames, IDs and passwords for accounts you establish on our websites and/or mobile app, billing and payment details that you provide to us, such as financial account information and your social security number.

We use this information to provide you with electric and/or natural gas service. Specifically, to establish and verify your identity, and to manage your account and the billing process for the energy products and services we provide to you. We also use it to communicate with you, respond to your questions, improve our service and energy product offerings, protect against fraud, and comply with legal requirements.

We know some of the information we collect about you is very sensitive, for example, personally identifiable information, such as your social security number, and we treat it differently for that reason. While we ask you to provide your social security number to verify your identity when establishing an account with us, we will only keep the full social security number for about 60 days. After that, we will purge all but the last four digits. We continue to use the last four digits to help us validate your identity on an ongoing basis when you contact us or want to take action on your account.

You can ask to review your personally identifiable information or to have us delete your full social security number from our system at any time.

More information.

To review our Privacy Policy in its entirety, visit **xcelenergy.com**. If you have questions or comments about our privacy policy or practices, please call us at 800.895.4999 or send an email to **inquire@xcelenerqy.com**.

Additional information for reference

South Dakota Public Utilities Commission **Rules and Regulations**

Deposit and Guarantee Requirements (SD Rule 20:10:19:02-20:10:19:12):

Xcel Energy might request a deposit from:

- A customer or former customer whose service we disconnected for non-payment in the last year of service.
- A customer to whom Xcel Energy has mailed or delivered three or more disconnection notices in the last year of service.
- A customer who has a delinguent Xcel Energy account that is not in dispute.
- A new customer with unknown credit history.

Failure to provide a deposit in these cases could result in disconnection or refusal of service.

If Xcel Energy requires a customer deposit, it shall not exceed one-sixth of the estimated annual bill. Xcel Energy will give the customer a receipt for the deposit. Interest earned on the deposit, from the date of deposit, is applied to the customer's account in December of each year. A customer can establish satisfactory credit after 12 consecutive months of satisfactory payments.

At that time, Xcel Energy will refund the deposit, plus accrued interest. If service is terminated before credit is established, Xcel Energy will apply the deposit, plus interest, to the final bill and will refund any balance. If a customer is unable to pay the full amount of a deposit. Xcel Energy shall accept payment of the deposit in installments over a period of not more than four months.

Xcel Energy may accept from residential customers a written guarantee of payment from another party in place of a deposit. Residential customers may choose an early payment schedule in lieu of a deposit. Under this schedule, early disconnection shall be proper when a customer fails to pay a bill within a minimum of five working days. Xcel Energy may require customers to stay on this schedule until they establish satisfactory payment records. Upon evidence of unsatisfactory credit, the method of establishing credit becomes the company's choice.

Early Payments List (SD Rule 20:10:19:05)

The requirement of an early payment of bills may be applied in lieu of a SD 57501-5070 deposit. For early payment, early disconnection shall be proper when a 605.773.3201 or 800.332.1782 customer fails to pay a bill within a minimum of five working days. However, placement on an early payment plan shall only apply to those from whom Please reference the "Contacts: How to reach us" section a utility may, in accordance with this chapter, require a deposit, and such treatment shall end when an applicant or customer establishes credit that for ways to report an emergency, make an inquiry, or submit a complaint to Xcel Energy. would under § 20:10:19:11 result in the return of a deposit.

Disputed Bills (SD Rule 20:10:17:12)

A dispute concerning your bill or service might occur. If it does, you should immediately call the Xcel Energy customer service center. In most cases, we can resolve the dispute at that time. If not, Xcel Energy will investigate the dispute, tell you what we discover and try to reach a resolution. If we cannot resolve the dispute, Xcel Energy will not disconnect your service if you pay the undisputed portion of the bill and appeal to the South Dakota Public Utilities Commission for resolution of the dispute within 10 working days after we send you a disconnection notice.

Inquiries and Complaints (SD Rule 20:10:17:12, 20:10:01:07.01, 20:10:01:08.01)

The South Dakota Public Utilities Commission regulates Xcel Energy, which is committed to equitable and nondiscriminatory application of its policies to all customer and applicants. The Commission is available for mediation and appeal.

South Dakota Public Utilities Commission 500 E. Capitol Ave. Pierre



Contacts: How to reach us

Whether you want to get to know us better, find ways to save money, sign up for a billing and payment program, report an outage, or ask a question, there are a number of ways you can reach us.

- Click, visit xcelenergy.com
- Email, send comments and questions to:

CustomerService@xcelenergy.com

• Call

Electric Emergency/Power Outage	. 800.895.1999
Gas Emergency/Gas Odor	. 800.895.2999
Residential Customer Service (24 hours)	. 800.895.4999
Business Solutions Center (8 a.m. – 5 p.m.)	. 800.481.4700
In any medical emergency, always call 911 .	

• Write

Direct customer account related requests or questions to:

P.O. Box 8 Eau Claire, WI 54702

• Send your payment to this address:

Xcel Energy PO Box 9477 Minneapolis, MN 55484-9477





xcelenergy.com | 0 2017 Xcel Energy Inc. | Xcel Energy is a registered trademark of Xcel Energy Inc. | 17-05-656 | SD-RES-E-4005